PAPER • OPEN ACCESS

How to make the ally of inland fisheries and inland aquaculture: A review

To cite this article: I Ma'ruf et al 2021 IOP Conf. Ser.: Earth Environ. Sci. 744 012041

View the article online for updates and enhancements.



This content was downloaded from IP address 110.137.192.141 on 11/09/2021 at 06:26

doi:10.1088/1755-1315/744/1/012041

How to make the ally of inland fisheries and inland aquaculture: A review

I Ma'ruf^{1,2,*}, M M Kamal³, A Satria⁴, Sulistiono³

¹Aquaculture Department, Faculty of Agriculture, Universitas Muhammadiyah Palembang, Jl. Jend. A. Yani 13 Ulu Plaju, Palembang, Indonesia ² The Study Program of Natural Resources and Environmental Management Science, Postgraduate School, IPB University (Bogor Agricultural University), Kampus IPB Baranangsiang Jl. Raya Padjajaran Bogor, Kota Bogor 16151, Indonesia. ³ Department of Aquatic Resources Management, Faculty of Fisheries and Marine Science, IPB University (Bogor Agricultural University), Jl. Agatis, Kampus IPB Dramaga, Bogor 16680, Indonesia

⁴ Department of Communication Science and Community Development, Faculty of Human Ecology, IPB University (Bogor Agricultural University), Jl. Agatis, Kampus IPB Dramaga, Bogor 16680, Indonesia

*Corresponding author: irkhamiawan p062180151@apps.ipb.ac.id

Abstract. Inland fisheries are a significant sector especially for those living in villages as a source of both nutritious yet affordable food and the community's income. The increasing pressure on inland fisheries causes a reduction in the amount and size of fish caught as well as the rarity of some species of fish. One measure taken to intensify inland fisheries is by implementing inland aquaculture. Unlike any other controlled condition aquaculture, inland aquaculture is done with adjustment to the water condition. This study aims to describe characteristics of several inland waters of Ogan Komering Ilir regency, South Sumatera Province, Indonesia in particular as well as to provide a guideline for inland aquaculture based on the characteristics of the waters. The description is done by reviewing a number of academic journals and publications which are verified by academics and expert judgment. The main points in describing inland fisheries are water typology, fish resource, water quality, and social community characteristics. After analyzing the inputs from inland fishery characteristics based on the 4 main points previously mentioned, a guideline is created for conducting fish farming in terms of farming methods, seed selection, seed stocking criteria, and institutional arrangement in fish ownership issue.

Keywords: culture-based fisheries; fisheries management; inland aquaculture; inland waters; OKI

1. Introduction

Inland fisheries are a vital sector that provides the community with food and income, especially for those living in villages. They can be a reliable solution to prevent and eradicate poverty in villages [1-4]. In villages where it has become a dominant ecosystem and developed relatively close to where people live, inland fisheries are the source of not only food and income but also some other necessities namely



Content from this work may be used under the terms of the Creative Commons Attribution 3.0 licence. Any further distribution of this work must maintain attribution to the author(s) and the title of the work, journal citation and DOI. Published under licence by IOP Publishing Ltd

agriculture, raw materials for household needs, facilities for bathing, washing, and latrine, and many more.

Rapid economic and population growth creates pressure toward inland water resources. This pressure is caused at least by 5 leading factors: overfishing, water pollution, habitat degradation, invasive species, and river flow modification [5]. The degrading quality leads to several things: reduction in amount and size of fish caught as well as the rarity of some species of fish [6,7].

Some efforts need to be done in order to increase the community's fishery gains. In addition, intervention is also needed to find solutions to the cause of declining fish resources. One of the solutions is to apply aquaculture in inland waters [8–10]. Fish cultivation with the characteristics of rapid growth and options of fish species to choose from (being able to choose types of fish with high economic value with rapid growth) is potentially fulfilled the needs for food, community income, as well as the source of seeds to increase stock in the waters [11]. Nonetheless, in many cases, the contribution of inland fisheries is extremely hard to replace by aquaculture for factors such as production cost and lack of cultivation skills [1,12]. Therefore, the contribution of capture fisheries and aquaculture will be massive if implemented together. Inland aquaculture is considered a "close friend" with inland fishery management.

Inland waters used for aquaculture in Ogan Komering Ilir (OKI) regency in particular have huge potential. About 70% of its area is lowland, making it water niches that in some parts are permanently inundated while the other parts are temporarily inundated following the current season. Estimated production values based on primary productivity of several types of waters show that lakes have the potential of $111\pm50,1$ kg/ha/year, while floodplains on average with 266 ± 188 kg/ha/year, and small reservoirs on average have the potential to produce $2.835\pm623,6$ kg/ha/year [13].

1.1. Stocking and enhancement strategy program

Stocking and enhancement programs can be conducted by spreading fish seeds to the waters. Seed spreading generally aims at enhancing fish stock in the waters so that in the end it will increase the fish catch or restore fish resource [14, 15]. However, whatever the choice is to be done, the fish seed spreading activities in public waters at least should consider the capacity of the water, and its purposes are solely to repair the habitat and enhance the fish stock (figure 1).

Inland aquaculture is a cheap and easy undertaking compared to other controlled closed containers. Nevertheless, this activity is considered high risk, not only because the hard-to-control environment factor exists but also not careful aquaculture can lead to environmental damage and existing water ecosystem disturbance in which the aquaculture is being conducted. Inland waters have various typologies and are prone to external changes. Water fluctuation which is difficult to forecast and the risks of flooding in rainy seasons and drying land in the dry seasons make inland fisheries, especially those of large-scale fisheries, closely examine land and water management with the location-based technology implementation [17]. Intervention towards inland fisheries should be done so that it does not exceed the capacity, can take advantage of the niche, as well as is scientific data-based.

2. Methodology

This academic paper aims to provide a description and guideline for those who are active in the fishery as well as the academics in this field; it is also considered as a proposed guideline to understanding inland fisheries better, resulting in better options in implementing inland aquaculture. This paper also is a part of efforts to promote and popularize environmentally friendly fish cultivation models.

The methodology used is the literature review, which surveys academic journals and publications related to the inland fisheries in general and inland fisheries in Ogan Komering Ilir regency, South Sumatera Province, Indonesia in particular. Due to the vast areas of discussion regarding this field, this paper limits the discussion only to floodplain rivers and wetlands (riparian vegetation and swamp forest) which both are most commonly found in OKI regency [18]. The result of the literature review later will be verified by a team of experts to earn scientific opinions and confirmations.

IOP Conf. Series: Earth and Environmental Science 744 (2021) 012041 doi:10.1088/1755-1315/744/1/012041

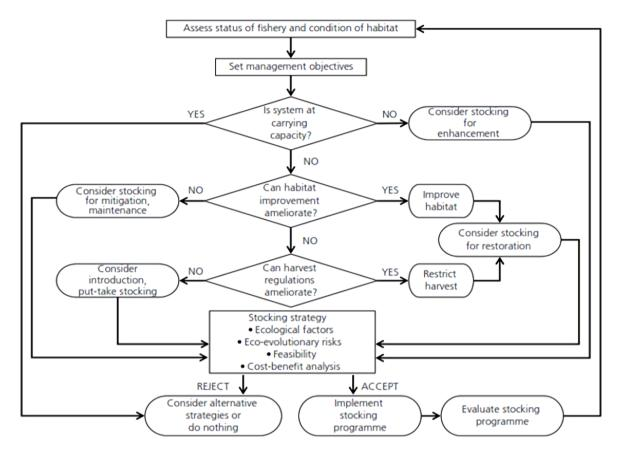


Figure 1. Flowchart to understand habitats and stocking strategy program [16].

3. Results and discussions

The results of the study identify at least four pressing issues of inland fisheries, which later can be used as inputs in the decision making process of implementing aquaculture in inland waters and as a guideline for its technical implementation. The issues are water typology, fish resource, water quality, and social community characteristics.

3.1. Water typology

A floodplain is a waterlogged area, which can be permanent or seasonal, connected to the rivers in rainy seasons (figure 2). Floodplains are highly affected by their inundation height, which can influence fish productivity. In the beginning of rainy season, river streams deposit nutrient materials and lead fish migration to floodplains [19]. Floodplain inundation heights in rainy seasons vary, while in extreme dry seasons the channels are completely dry. In general, the two biggest problems in floodplain and reservoir fisheries are pollution and extreme change in inundation height [20]. Typology-wise, there are 3 characteristics of floodplain. The further description can be seen in table 1.

Table 1. 1 100dplain typology.				
Туре	Flood Duration	Depth		
Shallow floodplain	< 3 months	< 50 cm		
Middle floodplain	3–6 months	50–100 cm		
Deep floodplain	>6 months-permanent	>100 cm		

Table 1. Floodplain typology.

Source: Widjaja-Adhi et al. [22]

IOP Conf. Series: Earth and Environmental Science 744 (2021) 012041 doi:10.1088/1755-1315/744/1/012041

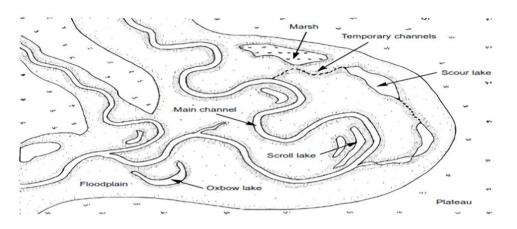


Figure 2. Diagram of the main channel and floodplain [21].

3.2. Fish resources

In Indonesia, the diversity of fish resources follows the Wallace and Webber Line. The area was divided into the Sunda shelf, the Wallace area, and the Sahul shelf. Cited from Mogabay¹ site, there are 1130 fish species in Indonesia, consisting of 19 introducing species, 88 endemic species, and 1008 native species, while the rests are still unknown.

Referring to some studies published in several academic journals, there are 14 species of 62 types of fish found, comprising both invasive and native types of fish (table 2). Some potentially invasive types of fish are *Clarias batrachus, Oreochromis niloticus* and kinds of *Tilapia* sp. [26]. Those species of fish that have been classified are expected to describe types of native species of the inland waters of OKI regency.

Location	Time		Type of species		Reference
Lebak Jungkal, Pampangan, OKI	Feb-Jul 2013	Nandus nebulosus Anabas testudineus Helostoma temminckii Kryptopterus lais K. apogon K. macrocephalus Parachela oxygastroides Puntius lineatus	P. pentazona Trichogaster pectoralis T.tricopterus Belontia hasselti Pristolepis grootii Pseudeutropius brachypopteru Channa bankanensis	C .lucius C. striata C.pleurophtalmus Clarias batrachus C. teijsmanni Mystus micracanthus M.nemurus	[23]
Lubuk Lampam, Pampangan, OKI	Feb-Oct 2012	Paradoxodacna piratica Acrochordonichthys rugosus Anabas testudineus Bagrichthys macracanthus Mystus nemurus M. nigriceps Colossoma macropomum	Gyrinocheilus pustulosus Hampala ampalong H.macrolepidota Labiobarbus festivus L.leptocheila L.leptocheilus Leptobarbus sp Luciosoma trinema	Mastacembelus erythrotaenia Nandus nebulosus Pristolepis fasciata Notopterus notopterus Belontia hasselti Oreochromis niloticus	[24]

¹ https://fish.mongabay.com/data/Indonesia.htm#hH8Ve2erorul50s3.99. The primary resources are from fishbase.org.

International Symposium on Aquatic Sciences and Resources Management

IOP Publishing

IOP Conf. Series: Earth and Environmental Science 744 (2021) 012041 doi:10.1088/1755-1315/744/1/012041

Location	Time		Type of species		Reference
	Channa lucius	Osteochilus	Osphronemus		
		C. melastoma	hasseltii	goramy	
		C. pleuraptalmus	O.microcephalus	Tilapia	
		C. striata	O.schlegelli	mosambicus	
		Clarias batrachus	Parachela	Trichogaster	
		Clupeoides	oxygastrodes	pectoralis	
		borneensis	Puntioplites bulu	T.trichopterus	
		Cynoglossus	P.waandersi	Luciosoma	
		waandersi	Puntius johorensis	trinema	
		Albulichthys	P.lineatus	Pseudeutropius	
		albuloides	Rasbora	brachypopterus	
		Barbichthys laevis	caudamaculata	Kryptopterus	
		Barbodes	Oxygaster	apogon	
		goneonotus	anomalura	Ômpok	
		B.schwanenfeldii	Oxyeleotris	eugeneiatus	
		Crossocheilus	marmorata	Phalacronotus	
		oblongus	Helostoma	micronemus	
		Cyclocheilichthys	temminckii	Silurodes	
		apogon	Hyposarcus	hypophthalmus	
		Ĉ. apogon	pardalis	Wallago leerii	
		C. enoplus	Macrognathus	Tetraodon	
		•	acuelatus	palembangensis	
Lebak	Mar-Jul	Channa striata	Pristolepis fasciata		[25]
Deling,	2018	C.pleuraptalmus	Belontia hasselti		
Pangkalan		C. lucius	Pristolepis grootii		
Lampam,		C. melastoma	Mystus nigriceps		
OKI		Cryptopteru sp.	Mystus nemurus		
		Clarias sp.	Anabas testudineus		
		Trichogaster	Helostoma temminckii		
		pectoralis	Barbodes goneonotu	S	

3.3. Water quality

When a body of water is enough filled with materials of organic matter and nutrients, slight eutrophication occurs, and this process is beneficial for fish [27]. However, when the body of water is over enriched with those materials, it becomes hypertrophic that will cause algae and water vegetation blooming leading to lower dissolved oxygen levels which is deadly for fish, especially those without additional respiratory that allows them to breathe from open air. Several water quality parameters of floodplain in OKI regency can be seen in table 3.

Table 3.	Water	quality	index	of floo	dplain	in OK	I regency.

Source	Parameter value	
Lebak Jungkal, Pampangan, OKI	pH 4.4–60	Temperature 34–39 °C
(Feb-Jul 2013) [23]	DO 5.5–6.9 mg/L	Clarity 14.5–67 cm
Lebak Deling, Pangkalan	pH 4.1–5	Clarity 20–50 cm
Lampam, OKI (Mar-Jul 2018)	Temperature 28.1–32.2 °C	TDS 13–35
[25]	DO 1.7–4.1 mg/L	Phosphate <0.060-<0.090
	Depth 70–500 cm	mg/L
		N total 12.50-38.90 mg/L
		Ammonia 0.68–0.95 mg/L
Lubuk Lampam, Pampangan,	Depth 2.49±0.40 m	COD 56.04±44.54 mg/L
OKI	Flow velocity 0.16±0.05 m/s	N total 47.82±10.30 mg/L
(Dec 2012-Nov 2013) [28]	Clarity 0.48±0.17 m	Nitrate 0.18±0.39 mg/L

International Symposium on Aquatic Sciences and Resources Management

IOP Publishing

IOP Conf. Series: Earth and Environmental Science 744 (2021) 012041 doi:10.1088/1755-1315/744/1/012041

Source	Parameter value	
	Turbidity 22.74±9.04 NTU	Nitrate 3.01±2.60 mg/L
	Temperature 29.67±0.88 °C	P total 3.56±1.49 mg/L
	pH 5.14±0.41	Orthophosphate 0.10±0.08
	DO 2.84±1.54 mg/L	mg/L
	DHL 43.13±11.50 mg/L	Alkalinities 33.94±17.35 mg/L
	BOD 1.78±1.71 mg/L	
Lubuk Lampam, Pampangan,	Temperature 29 °C	CO2 11–16.57 mg/L
OKI	Clarity 0.24–0.63	N total 0.37-0.43 mg/L
(Jan-Oct 2012) [19]	DHL 44–64.89 µS	P total 0.05–0.07 mg/L
	TDS 22.50–32.43 µg/L	Alkalinities 1.14–2.43 mg/L
	рН 4.5–5.6	Hardness 3.3–5.22 mg/L
	DO 4.21–5.15	-

The differences in temperature are closely linked to the condition of vegetation both around and in a water body. Besides, the connectivity to the main rivers cause the temperature become lower [21]. The characteristic of pH of floodplains tends to be acidic or near normal. It is due to the high amount of organic materials which lead to decomposition and the potential acid sulfate soils [29]. The level of dissolved oxygen (DO) tends to be relatively low due to the decomposition process of organic materials as well as oxidation of both organic and inorganic matters. For most native fish, the adaptation process occurs with the appearance of additional breathing apparatus making them possible to breathe from air [30].

3.4. Social community characteristics

The common management regime especially in river and floodplain areas is the auction system. Within this system, a winner of the auction is granted the ultimate power of fish catch, while the rest of the community has no legitimate rights to catch fish or conduct aquaculture activities without the permission from the aforementioned winner. Some issues and conflicts have emerged due to the border obscurity between the objects of auction, and the utilization of damaging fish catching tools that is hard to be controlled by the authority [31].

3.5. Recommendations in inland aquaculture

From the analysis of the inputs of the characteristics of inland fisheries above, the following flow chart is drawn to be the consideration in implementing inland aquaculture. There are at least four things that should be examined when implementing inland fisheries:

1. Aquaculture method applied. In general, two methods are applicable, namely open water methods (e.g. culture-based fisheries (CBF)) and closed container methods (e.g. cage system and pen culture). CBF can be defined as an aquaculture method using waters as natural containers and maximizing natural source of food from the waters. CBF makes possible of aquaculture to be done cheaply and collectively, without giving extra food and involving community in the activity. CBF is an adaptive choice to be integrated with capture fishery. CBF allows fish stock enhancement by adding more seeds that have been grown from aquaculture activities [9, 10].

Aquaculture using cage system can be implemented in waters with sufficient depth. Cage placement should consider waters depth, flows, and should not disrupt other users of bodies of waters namely transportation and household needs. Cage placement should also be far enough from conversation areas (both regulated areas and yet to be regulated areas but have functioned as one) [32]. The implementation of cage system should also really examine the location and placement. Aquaculture using cage system will increase sedimentation and material deposits such as Nitrogen and Phosphate which can accelerate the growth of benthic zone in the waters [33, 34]. Some studies conducted in

Africa and Cambodia reveal that cage system significantly contributes to the increase of fish catch and can be done sustainably with mutual support from conservation and capture measures [35].

- 2. Types of fish for aquaculture. The types of cultivated fish will be heavily depend on waters typology, aquaculture method, water quality, and inundation period. In closed waters with the use of cage system/pen culture, in which disturbance in ecosystem can be localized, it is highly recommended to cultivate non-invasive, plankton-eater type of fish. Plankton eater is a type of fish with rapid growth, making the harvest time shorter and crating less impairment to the native fish of the given ecosystem. The fish chosen to be cultivated should also be native, non-invasive kind of fish. Although using controlled containers (cage, for example), there is still high potential of fish escaping to the waters. The selection of invasive types of fish will potentially harm the ecosystem since they become competitor of native fish [36, 37].
- 3. The selection of fish seeds. Seeds used will be heavily independent to the quality of the waters. Inland waters, including swamps, either minerals or turf, are a fragile ecosystem, and their poor water quality will cause hindrance in fish growth or even death. However, if the aquaculture should be done in this circumstance, one way to do it is by using large seeds which have been previously conditioned with the water quality of the destined waters. The seeds preparation and adaptation will open doors for community to improve their economy. One way that can be done is by establishing community seeding unit (UPR). Seed adaptation can be undertaken by developing both land-based and water-based UPR. Seed adaptation at land-based UPR can be done using water resource from waters in which seeds will be scattered. Addition to that can be done using cage system [25].
- 4. Fish ownership. The issues on fish ownership will emerge in public waters with open access and CBF method. This method allows fish to be taken care of by nature [38]. Therefore, in open access waters, the ownership of the spread fish becomes crucial. A lesson learned from various CBF implementations is that the ownership of fish spread in inland waters is highly doable. Regarding the waters which can the object of auction, the local or fishing authorities can act as the owners of the objects and can grant limited fishing rights to certain groups from the community with quota based fishing that should be agreed by all parties. The source of the fish seeds can be imposed to the auction winner with the obligation to support restock enhancement program by allocating 5% of the auction value to buy spread fish seeds [39]. The fund deposited by the winner can be managed by CBF groups, and those groups can use the money to prepare seeds that are about to spread.

4. Conclusion

Based on the elaboration of all four points above, a framework flow chart can be designed, and this flow chart is expected to assist in decision making process of inland aquaculture program in open waters. The flow chart is in figure 3.

Water availability is a crucial factor in aquaculture. Almost no aquaculture activities can be done without sufficient water availability. Based on floodplain characteristics, it is safe to say that the floodplain aquaculture should be implemented in floodplains with at least 6 months of inundation or in deep floodplains. For floodplains with a duration less than 6 months, stocking the seeds can be done to increase fish stock and resource restoration (non-aquaculture).

The cage system can be a choice for closed waters or individual-owned waters. For public waters and open-access waters, however, culture-based fisheries can be applied, or with a strictly regulated cage system. The choice of seeds should be done using non-invasive, native fish species with large size. Seeds with the size of >8 cm are ideal since they have better endurance toward the change of water quality as well as the predators.

IOP Conf. Series: Earth and Environmental Science 744 (2021) 012041 doi:10.1088/1755-1315/744/1/012041

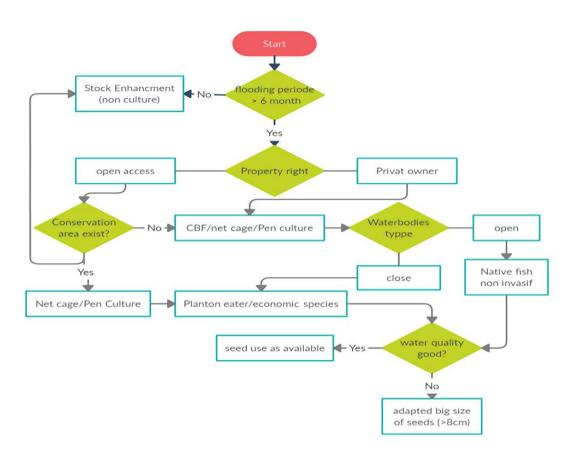


Figure 3. Inland aquaculture decision framework.

References

- [1] Lynch A J, Cowx I G, Fluet-chouinard E, Glaser S M, Phang S C, Beard T D, et al 2017; Inland fisheries-Invisible but integral to the UN Sustainable Development Agenda for ending poverty by 2030 Glob Environ Chang 47:167-73 https://doi.org/10.1016/j.gloenvcha.2017.10.005
- [2] Béné C, Hersoug B, and Allison E H 2010 Not by rent alone: Analysing the pro-poor functions of small-scale fisheries in developing countries *Dev Policy Rev* 28(3):325-58. https://doi.org/ 10.1111/j.1467-7679.2010.00486.x
- [3] Mcintyre P B, Reidy C A, and Revenga C 2016 Linking freshwater fishery management to global food security and biodiversity conservation. In: *Proc Natl Acad Sci USA* https://doi.org/ 10.1073/pnas.1521540113
- [4] Fisher B, Naidoo R, Guernier J, Johnson K, Mullins D, Robinson D, and Alison E H 2017 Integrating fisheries and agricultural programs for food security Agric Food Secur 6(1). https://doi.org/10.1186/s40066-016-0078-0
- [5] Dudgeon D, Arthington A H, Gessner M O, Kawabata Z I, Knowler D J, Lévêque C, et al. 2006 Freshwater biodiversity: Importance, threats, status and conservation challenges *Biol Rev Camb Philos Soc.* 81(2): 163-82. https://doi.org/10.1017/S1464793105006950
- [6] Husnah 2008 Potential Threat to The Floodplain Ecosystem of Lempuing River, South Sumatera In: Hartoto DI, Koeshendrajana S, Kartamihardja ES, Utomo AD, Nasution Z (ed), editor. Fisheries Ecology and Management of Lubuk Lampam Floodplain Musi River, South Sumatera. Palembang, Indonesia Research Institute for Inland Water Fisheries, Ministry of Marine and Fisheries Affairs p 149-155
- [7] Koeshendrajana S and Cacho O J 2001 Management Options for the Inland Fisheries Resource in South Sumatra, Indonesia: I Bioeconomic Model Working Paper Series in Agricultural and

Resource Economics Armidale, Australia No 1730-2016-140221

- [8] Almeida O T, Lorenzen K, and McGrath D G 2009 Fishing agreements in the lower Amazon: For gain and restraint *Fish Manag Ecol* 16(1): 61-7 https://doi.org/10.1111/j.1365-2400.2008. 00647.x
- [9] Amilhat E, Lorenzen K, Morales E J, Yakupitiyage A, and Little D C 2009 Fisheries production in Southeast Asian farmer managed aquatic systems (FMAS). I. Characterisation of systems. Aquaculture 296(3-4): 219-26 https://doi.org/10.1016/j.aquaculture
- [10] Lorenzen K 2014 Understanding and managing enhancements: Why fisheries scientists should care J Fish Biol 85(6): 1807-29 https://doi.org/10.1111/jfb.12573
- [11] Taylor W W D M, Bartley C I, Goddard N J, Leonard, and Welcomme R 2016 Fresh-water, fish and the future: proceedings of the global cross-sectoral conference Food and Agriculture Organization of the United Nations, Rome Michigan State University, East Lansing; American Fisheries Society, Bethesda, Maryland
- [12] Toufique K A, and Belton B 2014 Is Aquaculture Pro-Poor? Empirical Evidence of Impacts on Fish Consumption in Bangladesh World Dev 64:609-20 https://doi.org/10.1016/j.worlddev .2014.06.035
- [13] Kartamihardja E S 2015 Potential of culture-based fi sheries in Indonesian inland waters. In: Ingram, Wilkinson S, editor. Perspectives on culture-based fi sheries developments in Asia. Bangkok, Thailand Network of Aquaculture Centres in Asia-Pacifi p 73-81
- [14] Lorenzen K, Beveridge M C M, and Mangel M 2012 Cultured fish: Integrative biology and management of domestication and interactions with wild fish *Biol Rev* 87(3): 639-60. https://doi.org/10.1111/j.1469-185X.2011.00215.x
- [15] Lorenzen K, Amarasinghe U S, Bartley D M, Bell J D, Bilio M, de Silva S S, Garaway C J, Hartmann W D, Kapetsky J M, Laleye P, Moreau J, Sugunan V V, and Swar D B 2001 Strategic Review of enhancements and culture-based fisheries: In Subasinghe R P, Bueno P, Phillips M J, Hough C, McGladdery S E and Arthur J R, eds. Aquaculture in the Third Millennium. Technical Proceedings of the Conference on Aquaculture in the Third Millennium, Bangkok, Thailand, 20-25 February 2000. pp. 221-237. NACA, Bangkok and FAO, Rome
- [16] Arlinghaus R, Lorenzen K, Johnson B M, Cooke S J, and Cowx I G 2016 Management of freshwater fisheries: Addressing habitat, people and fishes. In: Craig J F editor Freshwater Fisheries Ecology Wiley, Oxford, UK hal 557-79 https://doi.org/10.1002/9781118394380. ch44
- [17] Sudana W 2005 Potensi dan prospek lahan rawa sebagai sumber produksi pertanian *J Anal Kebijak Pertan* 3(2): 141-51 [In Indonesian]
- [18] Martin E and Winarno B 2010 Peran Parapihak Dalam Pemanfaatan Lahan Gambut; Studi Kasus Di Kabupaten Ogan Komering Ilir, Sumatera Selatan J Anal Kebijak Kehutan 7(2):81-95. https://doi.org/10.20886/jakk.2010.7.2.81-95 [In Indonesian]
- [19] Muthmainnah D, Makmur S, Rais A H, Sevi S, Supriyadi F, and Fatah K 2019 The Features of Inland Fisheries in Southeast Asia Wiadnyana NN, Adrianto L, Sulit VT, Wibowo A, editor. Bogor, Indonesia: IPB Press: 124 p.
- [20] Moss B R 2009 Ecology of Fresh Waters: Man and Medium, Past to Future Oxford: Blackwell Science
- [21] Welcomme R 2001 Inland fisheries Ecology and Management [Internet] Blackwell Science, Oxford 358 hal. https://doi.org/10.1002/9780470995693
- [22] Widjaja-Adhi I, Nugroho K, Suriadikarta D, and Karama A 1992 Sumber daya lahan pasang surut, rawa dan pantai: Keterbatasan dan Pemanfaatan. In: Partohardjono, Syam M, editor. Pengembangan terpadu pertanian lahan rawa pansang surut dan lebak Bogor, Indonesia: Pusat Penelitian dan Pengembangan Tanaman pangan [In Indonesian]
- [23] Ridho MR, Patriono E, and Haryani R 2019 Fishes Diversity in Lebak Jungkal waters in Pampangan District Ogan Komering Ilir Regency in Rainy and Dry Season Maj Ilm Biol Biosf A Sci J 36(1):41-50

doi:10.1088/1755-1315/744/1/012041

- [24] Muflikhah N, Gaffar A K, Prianto E, Ditya Y C, Marini M, Burnawi, et al 2012 Dinamika dan pemanfaatan sumberdaya ikan sebagai komponen permodelan pengelolaan perikanan di rawa banjiran sumatera selatan Balai Penelitian Perikanan Perairam Umum Sumsel, Palembang [In Indonesian]
- [25] Ma'ruf I, Kamal M M, Satria A, and Sulistiono 2019 Culture-Based Fisheries in Rawa lebak lebung, South Sumatera, is it Applicable? IOP Conf Ser Earth Environ Sci 399(1) https://doi.org/10.1088/1755-1315/399/1/012064
- [26] Sugianti B, Hidayat E H, Japet N, and Anggraeni Y 2014 Daftar Pisces yang berpotensi sebagai spesies asing invasif di Indonesia 163 pp [In Indonesian]
- [27] Stockner J G, Rydin E, and Hyenstrand P 2000 Cultural Oligotrophication: Causes and Consequences for Fisheries Resources Fisheries 25(5):7-14. https://doi.org/10.1577/1548-8446(2000)025 <0007:CO>2.0.CO;2
- [28] Jubaedah D, Kamal M M, Muchsin I, and Hariyadi S 2015 Water Quality Characteristics and Estimation of Ecobiological Risk of Herbicide in Lubuk Lampam Floodplain, South Sumatera J Mns dan Lingkung 22(1):12-21. https://doi.org/10.22146/jml.18720
- [29] Mizuno T and mori S 1970 Preliminary hydrobiological survey of some Southeast Asian inland waters Biol J Linn Soc 2(2): 77-118 https://doi.org/10.1111/j.1095-8312.1970.tb01706.x
- [30] Ma'ruf I, Kurniawan R, and Khotimah K 2018 Indeks kualitas air rawa lebak deling untuk budidaya perikanan alami i J Akuakultur Rawa Indonesia 6(2): 123-8. https://doi.org/10.36706/jari. v6i2.7156 [In Indonesian]
- [31] Nasution Z, Sumarti T, Adiwibowo S, and Tjondronegoro S M P 2012 Efektifitas Dan Alternatif Kelembagaan Pengelolaan Sumberdaya Perikanan Perairan Umum (Studi Kasus Di Kabupaten Ogan Komering Ilir, Sumatera Selatan) J Kebijak Perikanan Ind 4(1): 49-57 [In Indonesian]
- [32] Musinguzi L, Lugya J, Rwezawula P, Kamya A, Nuwahereza C, and Halafo J, et al 2019 The extent of cage aquaculture, adherence to best practices and reflections for sustainable African inland waters J Great Lakes Res 45(6): aquaculture on 1340-7 https://doi.org/10.1016/j.jglr.2019.09.011
- [33] Thapanand T, Moreau J, Jutagate T, Wongrat P, Lekchonlayut T, Meksumpun C, et al 2007 Towards possible fishery management strategies in a newly impounded man-made lake in Thailand. Ecol Modell 204(1-2):143-55. https://doi.org/10.1016/j.ecolmodel.2006.12.041
- [34] Guo L, Li Z, Xie P, and Ni L 2009 Assessment effects of cage culture on nitrogen and phosphorus dynamics in relation to fallowing in a shallow lake in China Aquac Int 17(3):229-41. https://doi.org/10.1007/s10499-008-9195-5
- [35] Rab MA, Navy H, Ahmed M, Keang S, and Viner K 2006 Socioeconomics and values of resources in Great Lake-Tonle Sap and Mekong-Bassac area: results from a sample survey in Kampong Chhnang, Siem Reap and Kandal Provinces, Cambodia WorldFish Cent Discuss Ser. (4):iv + 98 pp [In Indonesian]
- [36] Prianto E, Kamal M M, Muchsin I, and Kartamihardja E S 2013 Management strategy of floodplain fisheries of lubuk lampam ogan komering ilir, south sumatera J Kebijak Perikanan Ind 5(2): 57-66. https://doi.org/10.15578/jkpi.5.2.2013.57-66 [In Indonesian]
- [37] Sadili D, Haryono, and Kamal M M 2015 Pedoman Umum Restoking Jenis Ikan Terancam Punah. Dermawan A, editor. Jakarta: Direktorat Konservasi Kawasan dan Jenis Ikan Ditjen Kelautan, Pesisir dan Pulau-Pulau Kecil Kementerian Kelautan dan Perikanan: xi+ 68 [In Indonesian]
- [38] De Silva S S 2015 Culture-based fisheries : Why, what, where, how and for whom? In: Ingram, Wilkinson S, editor. Perspectives on culture-based fi sheries developments in Asia. Bangkok, Thailand: Network of Aquaculture Centres in Asia-Pacifi c. p 17-25.
- [39] [Pemkab OKI] 2015 Peraturan Daerah No 14 Tahun 2015 Tentang Perubahan Peraturan Daerah Nomor 18 Tahun 2010 Tentang Pengelolaan Lebak, Lebung dan Sungai. Kayu Agung (ID) [In Indonesian]